# Health for Life



### **National Framework for Change**



# **Highest Quality Care**

The U.S. health care system has some of the best to offer. U.S. spending per person on health care surpasses every other industrialized country, and highly trained clinicians supply care in state-of-the art facilities equipped with the latest in medical technology. Yet, when compared to other industrialized

countries such as Australia, Canada and the United Kingdom, the U.S. has among the highest medical error rates, most inefficient coordination of care and the highest out-of-pocket costs for care, which impede patient access.<sup>3</sup>

Addressing these issues to create a system that provides the highest quality

care will require concerted action from all stakeholders. Areas that must be addressed include: ensuring medical practice is consistent with the most current research, coordinating care across settings and over time, and measuring and rewarding excellent performance.

# Making Strides and Aiming Higher

The Institute of Medicine defines health care quality as "the degree to which health care services for individuals and populations increase the likelihood of desired health outcomes and are consistent with current professional knowledge." In short: patients get exactly the care that they need, when they need it, without undergoing unnecessary or inappropriate treatments.

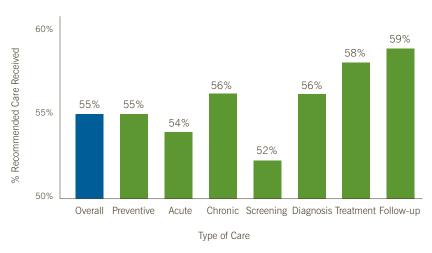
In contrast, poor quality relates to underuse – patients do not get the care they should; overuse – patients get care they don't need; or misuse – patients experience preventable complications of care. 5 Recent attention to the gaps in quality, and opportunities to improve it, has

# Health for Life Better Health, Better Health Care

More on Health for Life at www.aha.org

### Patients receive only about half of recommended care.

Chart 1: Percent of Recommended Care Received, by Type of Care



Source: McGlynn, E., et al. (2003). The Quality of Health Care Delivered to Adults in the United States. New England Journal of Medicine, 348(26), 2642.

led to a surge of activity among providers, insurers, employers and others with documented gains. But more work remains.

Adults today on average receive only about half of recommended care.<sup>6</sup> Recommended care may include screenings or preventive care for those at risk for developing disease, care to manage a specific chronic disease like asthma or diabetes, or the optimal course of treatment for an acute condition like a stroke or heart attack.

Disparities in care due to race, ethnicity, income and other factors also affect the likelihood of individuals receiving the care they need.<sup>7</sup> For example, each year, diabetics should receive three preventive services: an eye exam, a foot exam and hemoglobin A1c testing. However, Hispanic adults with diabetes are much less likely than their non-Hispanic white counterparts to receive all three services. Similarly, high-income adults are more likely than low-income adults to get this care.8 Differences in disease outcomes – for instance, African-American women are more likely to die from breast cancer once the disease is detected than are white women<sup>9</sup> - also suggest disparities that must be addressed.

But more care is not always better care. There is great variation across the country in the amount of care delivered for comparable conditions. For example, a senior citizen living in Kentucky is nearly twice as likely to have heart bypass surgery than one living in Colorado. However, more care does not necessarily lead to better health outcomes.

While hospitals, doctors, nurses and other care givers aim to provide quality care every day, the safety of our current health care system can be improved.

55%

Percent of recommended care adults receive

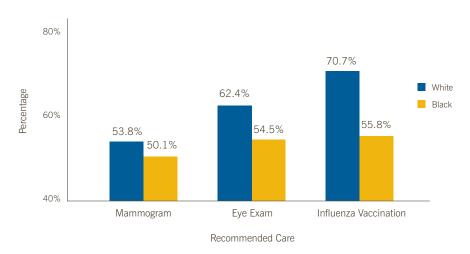
For example, medication errors, one of the most common types of medical errors, harm at least 1.5 million people every year. And a recent study found that more than one in six hospitalized patients experienced medical errors that prolonged their hospital stay. Errors can result in a tragic loss of life. And the societal costs of medical errors range from \$17 to \$29 billion annually due

to the additional costs of care to address the error, plus costs attributable to lost income, reduced productivity at home and work, and disability.<sup>13</sup>

A number of factors impede the ability of our health care system to provide the best care possible. In some cases, we lack information about what the most appropriate care actually is. In other cases, we have the information, but have

# Racial and ethnic disparities exist in care for people with the same coverage.

Chart 2: Percent of Medicare Beneficiaries Receiving Recommended Care by Race, 2002



Source: Agency for Healthcare Research and Quality. (2006). National Healthcare Disparities Report. Gaithersburg, MD.

# Care patterns vary widely across the U.S.

Chart 3: Difference in Hospital Discharges for Heart Bypass Surgery, by State, 2003



Source: The Dartmouth Atlas of Health Care. (2005). Cardiac Surgery. Available at http://www.dartmouthatlas.org/atlases/bibliography.shtm.

difficulty getting it into the hands of clinicians. The U.S. has invested heavily in medical research, and advances in medicine abound. Yet it still takes 15-20 years for research findings and new treatments to be fully incorporated into clinical practice.<sup>14</sup>

The structure of the health care system – how care is organized and paid

for – also can be a barrier to effective care delivery. About half of physicians deliver services in solo or small group practices, with limited or no access to patients' full medical histories, including care provided in other settings and medications or therapies prescribed. <sup>15</sup> Lack of coordination across providers can lead to duplicative, or

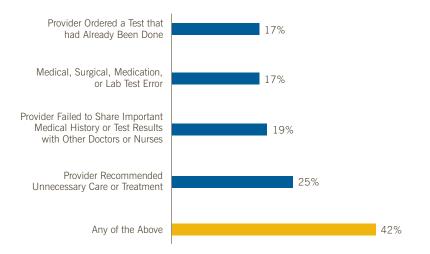
even harmful care, and wasted resources. A recent study found that 22 percent of patients have received duplicative tests ordered by different doctors. <sup>16</sup> Current payment systems reward providers for the number of services provided whether those services are needed or not and performed well or poorly. Additionally, some high-value services, like care coordination, are not paid for at all.

Hospitals, doctors, nurses and others are more focused today on quality improvement. They have instituted patient safety initiatives to decrease the frequency of medical errors and to improve quality of care. The National Healthcare Quality Report has found steady improvement across a variety of measures across multiple dimensions of quality and different provider types.<sup>17</sup>

Accelerating the pace of improvement, however, will require broader change at the system level to improve our knowledge of what is the best quality care; to measure whether doctors, hospitals and others are applying this knowledge in practice; and to reward excellent performance.

## Medical errors and unnecessary treatment occur.

Chart 4: Percent of Adults Reporting a Time They Experienced Errors or Duplicative Care in the Past Two Years



Source: The Commonwealth Fund. (August 2006). Public Views on Shaping the Future of the U.S. Health Care System. New York, NY.

# Health Care System Changes to Consider

# Using Research to Guide Treatment Decisions

Proven treatments are often referred to as evidence-based care. Recognizing the need for better information on evidencebased care, many health care leaders have called for a national investment in research comparing the benefits and risks – and sometimes costs – of the multiple health care options that exist for given conditions. Such research could elevate quality of care by helping both clini-

cians and patients make better-informed treatment decisions.<sup>19</sup> Where scientific knowledge about the best treatments does exist, providers need ready access to it. Tools that make it easier for clinicians to incorporate new research findings

(( )) from the field

"Our challenge is not to continue debating the existence of disparities; the evidence is overwhelming. Our challenge now is to develop and implement strategies to reduce and eliminate those disparities."

- John C. Nelson, MD, MPH, AMA Immediate Past President, and Randall W. Maxey, MD, PhD, NMA Past President

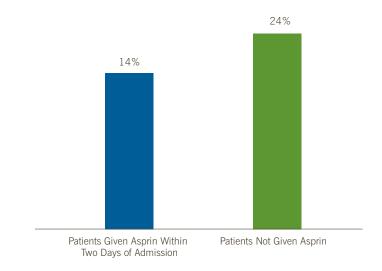
into their care delivery can help improve quality of patient care. For instance, clinical guidelines – specific recommendations on the appropriate course of care for patients with a given condition – help providers deliver effective and efficient care. Patients and their families also benefit from publicly available, easy-to-access, trustworthy information, that compares treatment options. For example, access to the results of a recent study comparing older, generic blood pressure drugs and the newer, more expensive ones can help patients make an informed medication choice. <sup>21</sup>

# Encouraging Improvement Through Measurement

Measuring and reporting quality indicators is one strategy to narrow the gap between the care that is recommended and that which is delivered. Making physicians aware of their performance can help them detect opportunities for improvement and encourage change for the better. For example, after the state of New York began collecting and reporting information about the quality of heart bypass surgery, the death rate from the procedure declined.<sup>22</sup> The Hospital Quality Alliance, along with the Medicare program, has successfully begun to collect quality data from hospitals and clinicians.<sup>23</sup> Public reporting of quality information also can help patients and their families "shop" for their care and discuss concerns about quality of care with their physicians.24 Increasingly, public agencies and independent organizations are publishing quality information about hospitals, physicians and health plans for consumers. For example, mortality rates for patients with heart failure and heart attack at more than 4,500 hospitals across the country are available on the Hospital Compare Web site.<sup>25</sup>

# Evidence-based care can improve patient outcomes.

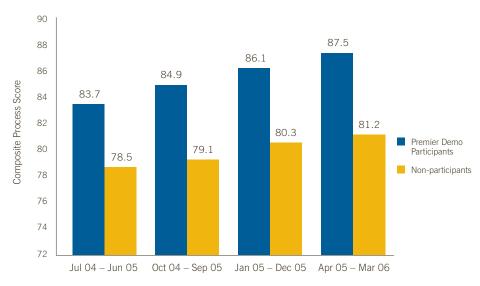
Chart 5: Mortality Rates Following Hospital Admission for Heart Attack



Source: Krumholz, H.M., et al. (1995). Aspirin in the Treatment of Acute Myocardial Infarction in Elderly Medicare Beneficiaries: Patterns of Use and Outcomes. Circulation, 92(10), 2841-2847.

# Providers that implement evidence-based interventions deliver higher quality care.

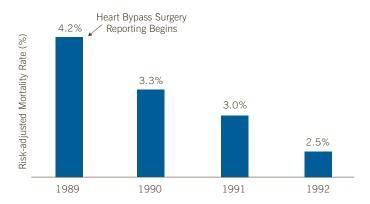
Chart 6: Performance of Hospitals Participating in Premier Hospital Quality Incentive Demonstration (HQID) on Composite of 18 Measures



Source: Norling, R.A. (May 7, 2007). The Impact of Pay for Performance. Presented at the 2007 AHA Annual Membership Meeting.

# Measuring quality can lead to improved performance.

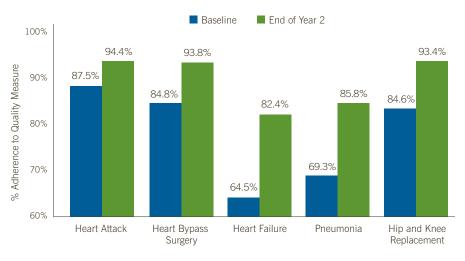
Chart 7: Risk-adjusted Mortality Rates for Heart Bypass Surgery in New York, 1989-1992



Source: Hannan, E.L., et al. (1994). Improving the Outcomes of Coronary Artery Bypass Surgery in New York State. JAMA, 271(10), 761-766.

# Measuring and rewarding quality can improve care...

Chart 8: Average Quality Scores Before and During Participation in Premier Hospital Quality Incentive Program, by Clinical Area



Overall Score on Quality Measures in Five Clinical Areas

Source: Centers for Medicare and Medicaid Services. (2007). Groundbreaking Medicare Payment Demonstration Results in Substantial Improvement for Hospital Patient Care. CMS Press Release. Available at http://www.cms.hhs.gov/apps/media/press/release.asp?Counter=2076.

### Changing Financial Incentives

Rewarding doctors, hospitals and others who deliver high-quality care can encourage accountability for patient care, offer incentives for clinicians to work together to coordinate care delivery and, most importantly, lead to better care processes.<sup>26</sup> Since 2003, the number of programs that reward providers for high-quality care has more than tripled.<sup>27</sup> Programs are diverse: they are both publicly and privately run and offer varying incentives including financial rewards or penalties, increased patient referrals, or public recognition of providers' performance.<sup>28</sup> One of the most common types of quality improvement programs – referred to as pay-forperformance programs - links payment to specific steps taken or results achieved in care.<sup>29</sup> According to a survey of health care purchasers, government agencies and health plans, at least half of evaluated pay-for-performance programs have significantly improved clinical performance.30

# Redesigning Care Delivery

As the number of Americans with chronic conditions such as diabetes and heart disease climbs, more individuals will have complex health care needs, requiring care from multiple providers. Coordinating that care can strengthen the continuity of patients' care across these multiple providers and assist patients in better managing their diseases.<sup>31</sup> A primary care physician or other professional might serve as the quarterback responsible for coordinating the many aspects of a patient's health care. Patients participating in



<sup>&</sup>quot;The Premier hospital alliance is showing that even limited additional payments, focused on supporting evidence-based quality measures, can drive across-the-board improvements in quality, fewer complications and reduced costs."

<sup>-</sup> Former CMS Acting Administrator Leslie V. Norwalk, January 26, 2007

care coordination programs can see their health improve, and they have fewer hospitalizations and emergency department visits.<sup>32</sup> But, providers typically are not paid for taking steps to coordinate care.<sup>33</sup> Payment systems can be revised to encourage clinicians to focus on all of a patient's health care needs rather than only a slice of the required care.

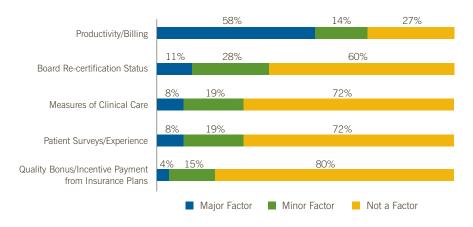
# Focusing on Mental Health Care

Co-occurring mental and physical illnesses are common: up to 75 percent of people with schizophrenia suffer from serious physical illnesses such as diabetes or high blood pressure.<sup>34</sup> Yet the care systems for these conditions are typically separate. Coordinating mental and physical health care is sometimes difficult within the current health system, but doing so is in patients' best interest. For example, patients who participated in psychotherapeutic interventions saw their average length of hospital stay fall by 78 percent, hospitalization frequency decrease by two-thirds and emergency department visits decline by almost half.35 Coverage and payment policies greatly complicate getting treatment. Redesigning them to ensure that mental and physical conditions are covered equally can lead to improvement in outcomes.



# ...but the payment system currently offers little reward.

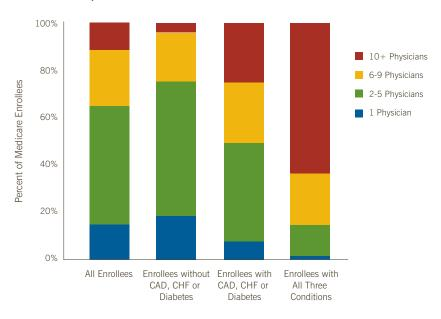
Chart 9: Extent to Which Physicians Believe Factors Affect their Compensation



Source: Audet, A., et al. (May 2005). Physicians' Views on Quality of Care. The Commonwealth Fund National Survey of Physicians and Quality of Care. New York, NY.

# People with chronic conditions see many physicians...

Chart 10: Percent of Medicare Enrollees with Claims Billed by Number of Physicians, 2003

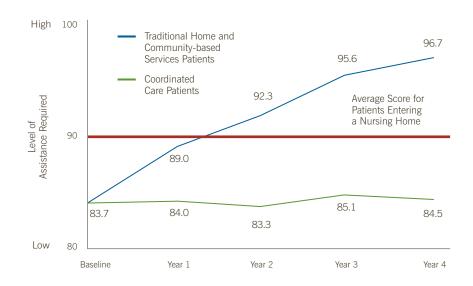


Note: CAD=coronary artery disease; CHF=congestive heart failure.

Source: MedPAC. (June 2006). Report to the Congress: Increasing the Value of Medicare. Washington, DC.

# ...but coordinated care can improve patient outcomes.

Chart 11: Level of Assistance Needed with Daily Activities<sup>1</sup>, Patients Receiving Coordinated Care<sup>2</sup> versus Patients Receiving Traditional Home and Community-based Services, by Follow-up Year



<sup>&</sup>lt;sup>1</sup> A higher score indicates greater need.

Source: Felvert, B., et al. (2005). PACE: An Evaluation. Olympia, WA: Washington State Department of Social and Health Services Research and Data Analysis Division.

# Delivering Care Consistent with Patient Wishes

As patients deal with a serious illness such as cancer or approach the end of life, we can better align treatment with personal preferences. Allowing patients to direct their own care makes them feel more in control and more satisfied with the care they receive.<sup>36</sup> Care that treats and prevents the side effects of serious and complex illness - referred to as palliative care – can improve the quality of care delivered at all phases of life. Palliative care includes pain management, symptom management and emotional and spiritual support for patients and their families.<sup>37</sup> Recently, some states have started programs to help patients at the end of life remain at home longer. California offers one such program that includes home visits by nurses. Approximately 89 percent of patients (or families) believe this program has improved quality of life.38

### WHAT WILL WE GAIN BY ATTAINING THE HIGHEST QUALITY CARE?

Putting the best evidence into practice, coordinating care and rewarding excellent performance can improve the quality of our nation's health care.

- Patients could receive more timely, safe and effective health care;
- Disparities in the provision of care could be reduced;
- Health professionals could have tools to improve the quality of care that they deliver, and would be reimbursed for providing the best possible care; and
- Employers could benefit from a more stable workforce, as care coordination not only improves clinical outcomes, but also can increase job retention and productivity.<sup>39</sup>

<sup>&</sup>lt;sup>2</sup> Program for All-Inclusive Care for the Elderly (PACE) provides integrated acute medical care and long-term care services to frail seniors.

### **ENDNOTES**

- 1 Anderson, G.F., et al. (2005). Health Spending in the United States and the Rest of the Industrialized World. *Health Affairs*, 24(4), 903–14.
- 2 Anell, A., et al. (2000). International Comparison of Health Care Systems Using Resource Profiles. Bulletin of the World Health Organization.
- 3 Schoen, C. (2005). Taking the Pulse of Health Care Systems: Experience of Patients with Health Problems in Six Countries. Health Affairs, Web Exclusive.
- 4 Institute of Medicine. (2001). Crossing the Quality Chasm: A New Health System for the 21st Century. Washington, DC: National Academies Press.
- 5 Chassin, M.R., Galvin, R.W., and the National Roundtable on Health Care Quality. (1998). The Urgent Need to Improve Health Care Quality. *JAMA*, 280, 1000-1005
- 6 McGlynn, E., et al. (2003). The Quality of Health Care Delivered to Adults in the United States. New England Journal of Medicine, 348(26), 2635-2645.
- 7 The Commonwealth Fund. (2002). Developing a Health Plan Report Card on Quality of Care for Minority Populations. New York, NY.
- 8 Agency for Healthcare Research and Quality. (2006). National Healthcare Disparities Report. Gaithersburg, MD.
- 9 Ross, H. (2000). Lifting the Unequal Burden of Cancer on Minorities and the Underserved. Office of Minority Health Resource Center, U.S. Department of Health and Human Services.
- 10 The Dartmouth Atlas of Health Care. (2005). Cardiac Surgery. Available at http://www.dartmouthatlas.org/atlases/bibliography.shtm.
- 11 Institute of Medicine. (2006). Preventing Medication Errors. Washington, DC: National Academies Press.
- 12 Andrews, L.B., et al. (1997). An Alternative Strategy for Studying Adverse Events in Medical Care. Lancet, 349, 309-313. Cited in Smith, A.H. (1998). Medical Error and Patient Safety: Costly and Often Preventable. Available at http://www. aarp.org/research/health/carequality/Articles/aresearch-import-711-IB35.html.
- 13 Institute of Medicine. (1999). To Err is Human. Washington, DC: National Academies Press.
- Balas, E., Boren, A., and Boren, S.A. (2000). Managing Clinical Knowledge for Health Care Improvement. Yearbook of Medical Informatics. Bethesda, MD: National Library of Medicine.
- 15 Liebhaber, A., and Grossman, J. (2007). Physicians Moving to Mid-Size, Single Specialty Practices. Washington, DC: Center for Studying Health System Change.
- 16 The Commonwealth Fund. (2003). Medical Errors, Lack of Coordination, and Poor Physician-patient Communication Are Pervasive in Health Systems of Five Nations. New York, NY.
- 17 Agency for Healthcare Research and Quality. (2006). National Healthcare Quality Report. Available at http://www.ahrq.gov/qual/nhqr06/highlights/nhqr06high. htm#moving.
- Wilensky, G. (2006). Developing a Center for Comparative Effectiveness Information. *Health Affairs*, 25(6), w572-w585.
- 19 Orszag, P.R. (2007). Statement before the Committee on the Budget, United States Senate. Health Care and the Budget: Issues and Challenges for Reform. Congressional Budget Office, Washington, DC.
- 20 West, E., and Newton, J. (1997). Clinical Guidelines: An Ambitious National Strategy. BMJ, 315(7104), 324.
- 21 National Heart, Lung, and Blood Institute. The Anti-hypertensive Lipid-lowering Treatment to Prevent Heart Attack Trial. Available at http://www.nhlbi.nih.gov/ health/allhat/index.htm.

- 22 Hannan, E.L., et al. (1994). Improving the Outcomes of Coronary Artery Bypass Surgery in New York State. JAMA, 271(10), 761-766.
- 23 Department of Health and Human Services. (September 6, 2007). HospitalCompare. Available at http://www.hospitalcompare.hhs.gov/
- 24 Department of Health and Human Services. (June 21, 2007). Medicare Enhances Consumer Information On Hospital Care. HHS News Release. Available at http://www.hhs.gov/news/press/2007 pres/06/pr20070621a.html.
- 25 Department of Health and Human Services. (September 6, 2007). HospitalCompare. Available at http://www.hospitalcompare.hhs.gov/.
- 26 Guadagnino, C. (2007). Averting a Medicare Meltdown. Physician's News Digest. Available at http://physiciansnews.com/cover/407.html.
- 27 The Leapfrog Group. (2007). Pay for Performance Programs Now Total 150. Available at http://www.leapfroggroup.org/media/file/MV-Leapfrog\_P4P\_Press\_Release.pdf.
- 28 The Leapfrog Group. (2007). Incentives and Rewards Compendium. Available at http://www.leapfroggroup.org/about\_us/other\_initiatives/incentives\_and\_rewards/ rewards compendium.
- 29 The Joint Commission. (2007). Principles for the Construct of Pay-for-Performance Programs. Available at http://www.jointcommission.org/PublicPolicy/ pay.htm
- 30 The Leapfrog Group. (2007). Pay for Performance Programs Now Total 150. Available at http://www.leapfroggroup.org/media/file/MV-Leapfrog\_P4P\_Press\_ Release.pdf.
- 31 MedPAC. (June 2006). Report to the Congress: Increasing the Value of Medicare. Washington, DC.
- 32 Bodenheimer, T., et al. (2002). Patient Self-Management of Chronic Disease in Primary Care. JAMA, 288, 2469-2475.
- 33 Health Affairs Article Details Care Redesign At Seattle Medical Center. (July 10, 2007). Health Affairs Press Release. Available at http://www.healthaffairs.org/press/julaug0701.htm.
- 34 Bazelon Center for Mental Health Law. (2004). Get It Together: How to Integrate Physical and Mental Health Care for People with Serious Mental Disorders – Executive Summary. Washington, DC: Bazelon Center for Mental Health Law.
- Sobel, D.S. (2000). The Cost-effectiveness of Mind-body Medicine Interventions. Progress in Brain Research, 122, 393-412. As cited in Carlson, L.E., and Bultz, B.D. (2004). Efficacy and Medical Cost Offset of Psychosocial Interventions in Cancer Care: Making the Case for Economic Analyses. Psycho-Oncology, 13, 837-840.
- 36 The President's Council on Bioethics. (2005). Ethical Caregiving in Our Aging Society. Washington, DC.
- 37 Stevens, L.M., et al. (2006). Palliative Care. JAMA, 296(11), 1428.
- 38 America's Health Insurance Plans. (2007). Innovations in Chronic Care: A New Generation of Initiatives to Improve America's Health. Washington, DC.
- 39 Wang, P.S., et al. (2007) Telephone Screening, Outreach, and Care Management for Depressed Workers and Impact on Clinical and Work Productivity Outcomes: A Randomized Controlled Trial. JAMA, 298 (12), 1401-1411.



Health for Life is a framework developed by the American Hospital Association in collaboration with others to improve America's health and health care by calling for: a focus on wellness, the most efficient affordable care, the highest quality care, the best information and health care coverage for all paid for by all.

American Hospital Association Liberty Place, Suite 700 325 Seventh Street, NW Washington, DC 20004-2802 (202) 638-1100 www.aha.org